# KUNKLE

ASME Section VIII, Gas, 'UV' National Board Certified. Model 230 is Non-code.

#### Features

- Lightweight aluminum construction. Resistant to environmental and internal corrosion.
- Model 230 is direct spring-loaded design with synthetic disc insert.
- **Model 330** series incorporates a differential mechanism which maintains a predetermined seat-contact load.
- The full spring load is never imparted to synthetic disc insert (models 330, 330S, and 333S only).
- Seat tightness increases to a maximum as inlet pressure approaches the opening pressure.

#### **Model Descriptions**

Model 230: 1/4-inch Male NPT - 300/1500 psig.

**Model 330:** <sup>1</sup>/<sub>4</sub>-inch Male NPT -1000/5500 psig. Aluminum housing, SS trim (seat and disc with synthetic insert). Sidewall discharge.

**Model 330S:** Same as 330 except SS body suitable for 1000/6500 psig.

**Model 333S:** Same as 330S except 1/2-inch Female NPT side outlet. Pressure-tight cap.

#### Applications

- Multi-stage high pressure compressors, intercoolers and aftercoolers.
- High pressure receivers and storage bottles.
- Thermal expansion relief.



#### **Pressure and Temperature Limits**

Model 230: 300 - 1500 psig -20° - 185°F

Model 330: 1000 - 5500 psig -20° - 185°F Model 330S:

1000 - 6500 psig -20° - 185°F

Model 333S: 1000 - 6500 psig -20° - 185°F

Maximum back pressure 100 psig.



Total Flow Control Solutions<sup>™</sup>

Kunkle is either a trademark or registered trademark of Tyco International Services AG or its affiliates in the United States and/or other countries. All other brand names, product names, or trademarks belong to their respective holders.

## **Parts and Materials**

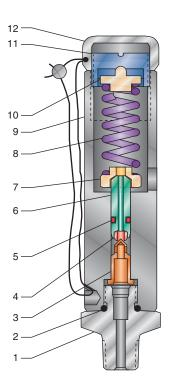
Model 230		
No.	Part Name	Materials
1	Nozzle	SS SA479-304
2	O-ring	Teflon®
3	Bottom Disc	SS A582-303
4	Insert	Kynar®
5	Seal	Teflon®
6	Top Disc	SS A582-303
7	Spring Step	Aluminum B211 Alloy 2024 T351
8	Spring	Steel A231, Aluminum Coated
9	Сар	Aluminum B211 Alloy 2024 T351
10	Top Spring Plate	Aluminum B211 Alloy 2024 T351
11	Compression Screw	Aluminum B211 Alloy 2024 T351
12	Hood	Aluminum B211 Alloy 2024 T351

# Models 330 and 330S

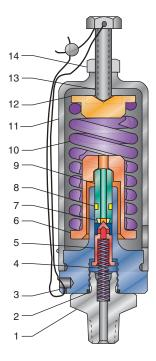
No.	Part Name	Materials
1	Nozzle	SS SA479-304
2	O-ring	Teflon®
3	Body	Aluminum SB211 Alloy 2024 T351 <sup>1</sup>
4	Bottom Spring	SS A313-302
5	Bottom Disc	SS A582-303
6	Bottom Spring Step	Aluminum B211 Alloy 2024 T351
7	Insert	Kynar®
8	Seal	Teflon®
9	Top Disc	SS A582-303
10	Top Spring	Steel A231 Aluminum Coated
11	Сар	Aluminum SB-211 Alloy 6061-T6
12	Top Spring Step	Aluminum B211 Alloy 2024 T351
13	Compression Screw	SS A582-303
14	Jam Nut	SS 18-8

#### Notes

- 1. Model 330S, SS SA479-304.
- 2. Teflon® is a registered trademark of E.I. du Pont de Nemours Company.
- 3. Kynar® is a registered trademark of the Pennwalt Chemical Corporation.

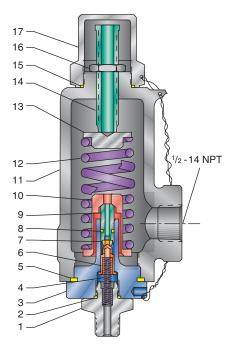


Model 230



Models 330 and 330S

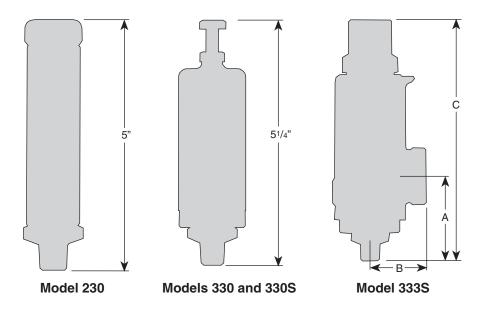
## **Parts and Materials**



Model 333S			
No.	Part Name	Material	
1	Nozzle	SS SA479-304	
2	O-ring	Teflon®	
3	Body	SS SA479-304	
4	Bottom Spring	SS A313-302	
5	O-ring	BUNA-N	
6	Bottom Disc	SS A582-303	
7	Insert	Kynar®	
8	Seal	Teflon®	
9	Top Disc	SS A582-303	
10	Spring Step - Bottom	Aluminum B211 Alloy 2024-T351	
11	Bonnet	Aluminum SB26 Alloy 356-T6	
12	Top Spring	Steel A231 Aluminum Coated	
13	Spring Step - Top	Aluminum B211 Alloy 2024-T351	
14	Compression Screw	SS A479-316	
15	O-ring	BUNA-N	
16	Jam Nut	SS A479-316	
17	Сар	Aluminum B211 Alloy 2024-T351	

Model 333S

Specific	ations				
Size (Mod	del 333S)		Dimensions, in	ı ———	Weight
Inlet	Outlet	Α	В	С	(lb)
1/4" and 1/2"	1/2" and 3/4"	27/8	17/8	711/16	1



#### Model Number/Order Guide **Model Number** 2 3 6 7 9 10 11 12 13 14 15 1 4 5 8 Position Example 0 2 3 0 А 0 1 Ν С 1 4 0 Model 0230 0330 330S 333S Inlet A - 1/4-inch MNPT C - 1/2-inch MNPT Variation (01 through 99) -01 - Catalog standard 01 - 1/2" MNPT x 1/2" FNPT (333S only) 02 - 1/2" MNPT x 3/4" FNPT (333S only) **Design Revision** -Indicates non-interchangeable revision Dash (-) if original design Valve Service N - Non-code Air/Gas (Model 230 only) K - Gas ASME Section VIII (Models 330, 330S, and 333S only) Spring Material -C - Steel A231 with Coating (Polyester) Set Pressure -Model 230 - 300 psig (0300) through 1500 psig (1500) Model 330 - 1000 psig (1000) through 5500 psig (5500)

Models 330S and 333S - 1000 psig (1000) through 6500 psig (6500)

Model 230 Capacities SCFM Air, 10% Accumulation			
Set Pressure psig	Capacity (Non-code)		
300	14		
500	23		
750	34		
1000	45		
1250	56		
1500	67		

0

### Models 330, 330S, 333S Capacities SCFM Air, 10% Accumulation

Set Pressure psig	Capacity
1000	29
1100	32
1200	35
1300	38
1400	40
1500	43
1750	50
2000	58
2250	65
2500	72
2750	79
3000	86
3500	100
4000	115
4500	129
5000	143
5500	158
6000	172
6500	186

Facility Phone: 828-669-3700



#### www.kunklevalve.com

Tyco Flow Control (TFC) provides the information herein in good faith but makes no representation as to its comprehensiveness or accuracy. This data sheet is intended only as a guide to TFC products and services Individuals using this data sheet must exercise their independent judgment in evaluating product selection and determining product appropriateness for their particular purpose and system requirements. TFC MAKES NO REPRESENTATIONS OR WARRANTIES, EITHER EXPRESS OR IMPLIED, INCLUDING WITHOUT LIMITATION ANY WARRANTIES OF MERCHANTABILITY OR FITNESS FOR A PARTICULAR PURPOSE WITH RESPECT TO THE INFORMATION SET FORTH HEREIN OR THE PRODUCT(S) TO WHICH THE INFORMATION REFERS. ACCORDINGLY, TFC WILL NOT BE RESPONSIBLE FOR DAMAGES (OF ANY KIND OR NATURE, INCLUDING INCIDENTAL, INDIRECT, OR CONSEQUENTIAL DAMAGES) RESULTING FROM THE USE OF OR RELIANCE UPON THIS INFORMATION. Patents and Patents Pending in the U.S. and foreign countries. Tyco reserves the right to change product designs and specifications without notice.